

Audit of achieved URR in patients receiving haemodialysis

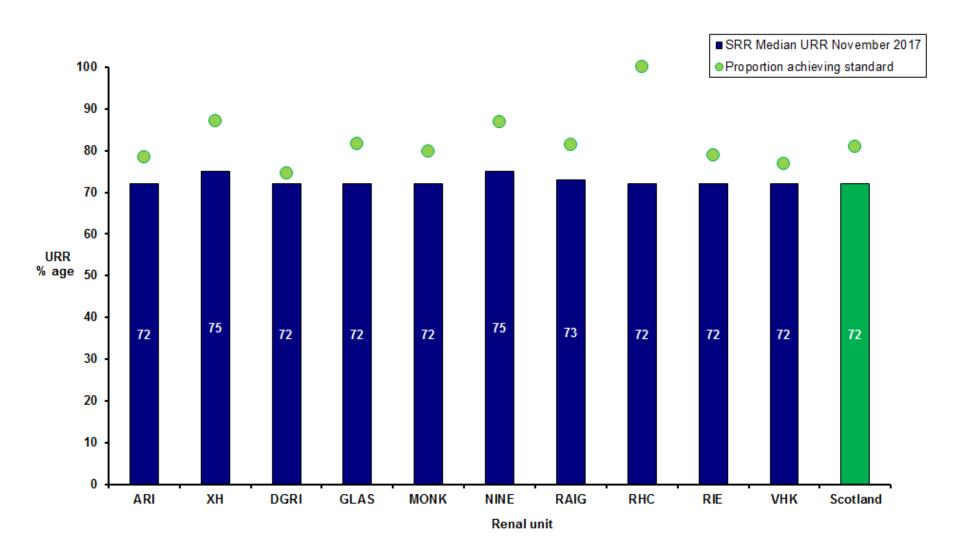
Data from census month November 2017

Number of haemodialysis patients, median URR and achievement of audit standard by parent renal unit November 2017

| | ARI | ХН | DGRI | GLAS | MONK | NINE | RAIG | RHC* | RIE | VHK | Scotland |
|--------------------------------------|-----|-----|------|------|------|------|------|------|-----|-----|----------|
| Number of patients on HD | 235 | 152 | 56 | 589 | 196 | 190 | 88 | 9 | 309 | 147 | 1971 |
| Number of patients with missing data | 13 | 12 | 5 | 32 | 23 | 21 | 13 | 2 | 7 | 4 | 133 |
| % patients with URR >65%** | 78 | 87 | 75 | 82 | 80 | 87 | 81 | 100 | 79 | 77 | 81 |
| Lower quartile** | 67 | 70 | 66 | 68 | 68 | 70 | 69 | 70 | 66 | 66 | 68 |
| Median URR** | 72 | 75 | 72 | 72 | 72 | 75 | 73 | 72 | 72 | 72 | 72 |
| Upper quartile** | 76 | 79 | 75 | 77 | 76 | 80 | 77 | 84 | 75 | 75 | 77 |

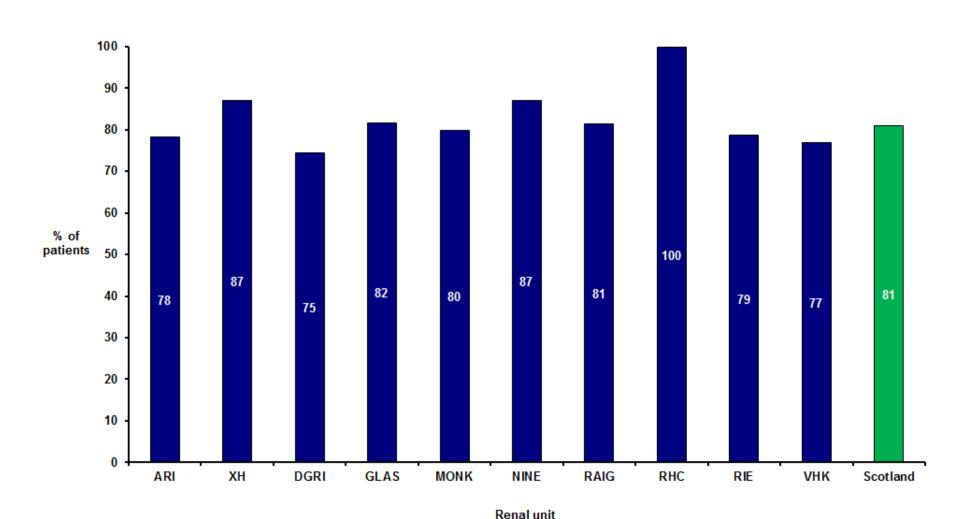


Median achieved URR in those with results. November 2017



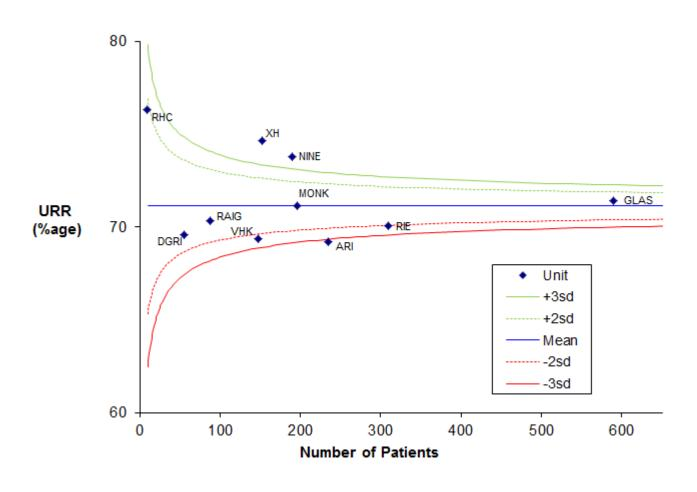


Percentage HD patients with data meeting URR standard (>65%). November 2017





Mean achieved URR by parent unit. November 2017





Percentage of HD patients meeting target > 65%. By parent unit November 2017

